ACCESS MADE EASY.

Swivelpole


LOWERING POLE SOLUTIONS

CATALOG 2023/24


NEC

STANDARD PRODUCT RANGE





SOLUTION



Upgrade to LED without using a ladder








SOLUTIONS FOR INCORPORATING INTO NEW BUILD AND CONVERTING EXISTING RIGID POLES TO LOWERING POLES

INDUSTRIAL COMMERCIAL DOMESTIC

Swivelpole™

Safely access any fixtures in seconds for fast and affordable inspection, maintenance and upgrades

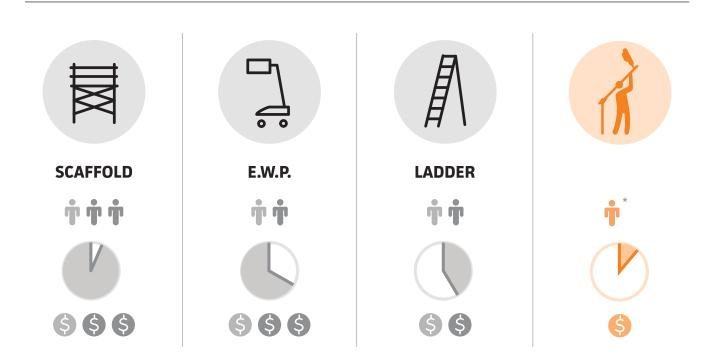


SAVE MILLIONS

Do your sums - multiply your cost of access without a Swivelpole™ times the amount of poles you have

DID YOU KNOW?

It's cheaper to install a Swivelpole than build a scaffold



Swivelpole[™]

CONTENTS

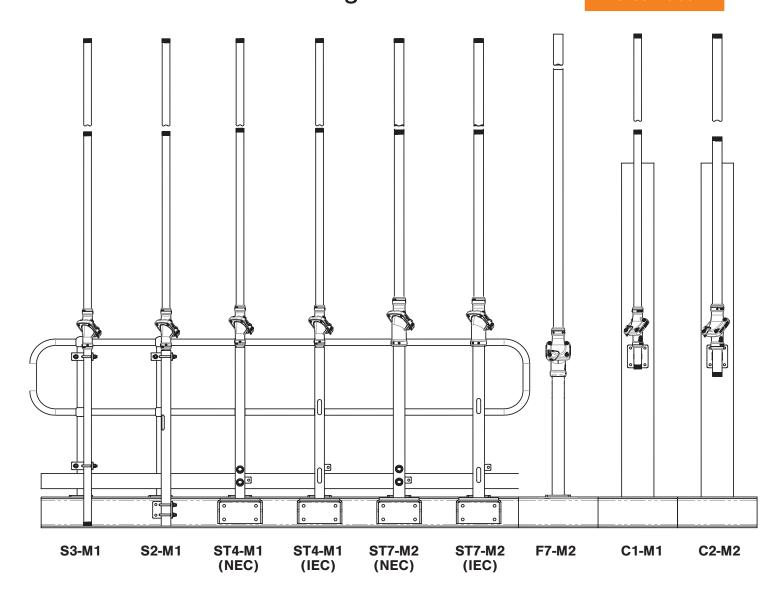
27

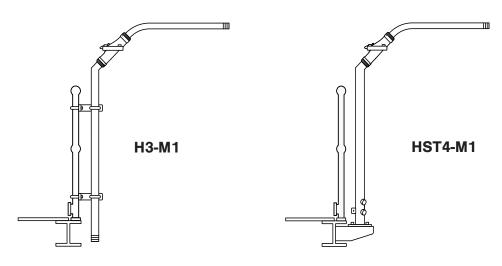
Swivelpole™ Product Range	
Greenfields (New Build) Model Index	5
Brownfields (Existing) Model Index	6
GREENFIELDS (NEW BUILD) Industrial & Commercial	7
BROWNFIELDS (EXISTING) Maxis [™] joint Pole Conversion Tool Kit	18 22
ACCESSORIES Mounting Brackets Luminaire & Equipment Mounts Junction Box Plates	23 25 26

Appendix: Technical

Swivelpole™ incorporating Maxis™ Standard Product Range

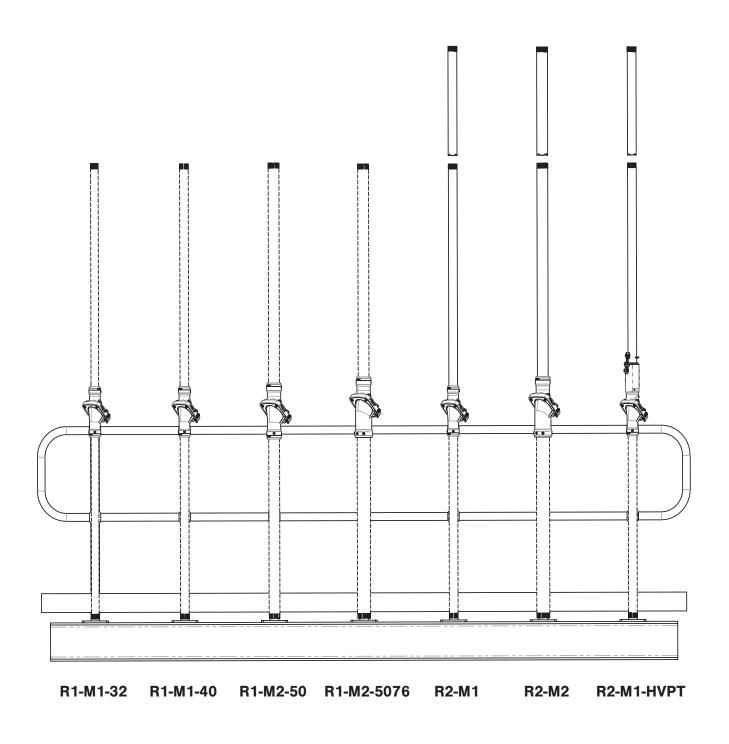
Model Index
Greenfields





Swivelpole™ Product Range Brownfields (Existing)



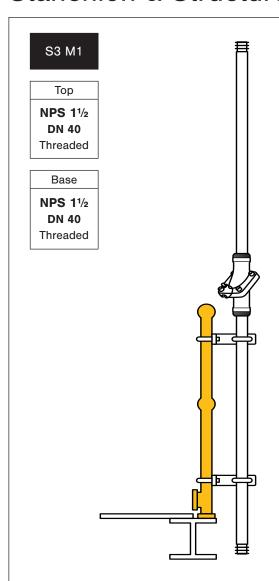


Swivelpole™ S3 M1

Stanchion Mounted or Stanchion & Structure Mounted

Greenfields

8ft - 10ft



Designed for installation in accordance with NEC standards

Applications

Ideal for lighting on walkways, platforms, stairways, spiral stairways, roof tops, conveyors.

Structurally Certified Aluminum Pole

Light weight - reduced stress on stanchion, corrosion free, cost effective, suitable for all wind regions.

Accessories

For optional accessories, see page 23.



Scan code for more information on SwivelpoleTM S3 M1.

ORDERING INFORMATION

Swivelpole™ S3 M1

Installed height	Weight (lb)	Pole top/base finish	Product code
8'	19.8	AL	S3-M1-2400-T-AL
10'	22.0	AL	S3-M1-3000-T-AL
8'	31.7	HG	S3-M1-2400-T-HG
10'	36.1	HG	S3-M1-3000-T-HG
8'	33.0	SS	S3-M1-2400-T-SS
10'	37.7	SS	S3-M1-3000-T-SS

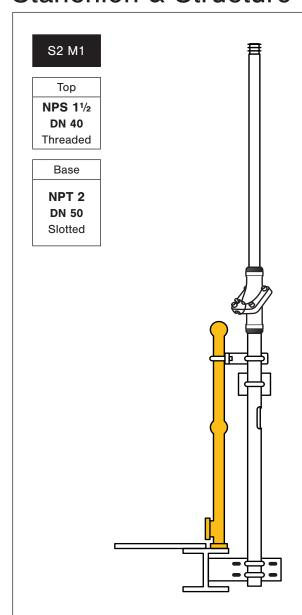
HG - Hot-dip Galvanized AL - Aluminum SS - Stainless Steel All dimensions are nominal, in imperial sizes

Swivelpole™ S2 M1

Stanchion Mounted or Stanchion & Structure Mounted

Greenfields

8ft - 10ft



Designed for installation in accordance with IEC standards

Applications

Ideal for lighting on walkways, platforms, stairways, spiral stairways, conveyors.

Accessories

For optional accessories, see page 24.



Scan code for more information on Swivelpole™ S2 M1.

ORDERING INFORMATION

Swivelpole™ S2 M1

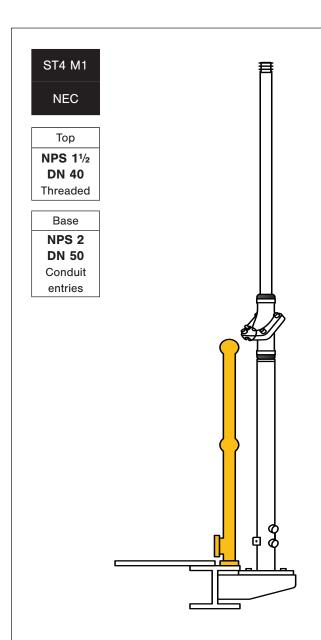
Installed height	Weight (lb)	Pole top/base finish	Product code
8'	35.9	HG	S2-M1-2400-T-HG
10'	40.3	HG	S2-M1-3000-T-HG
8'	37.0	SS	S2-M1-2400-T-SS
10'	41.6	SS	S2-M1-3000-T-SS

HG - Hot-dip Galvanized SS - Stainless Steel All dimensions are nominal, in imperial sizes

Swivelpole™ ST4 M1 Structure Mounted

Greenfields

8ft - 10ft



Designed for installation in accordance with NEC standards

Applications

Ideal for lighting on walkways, platforms, stairways, cooling tower.

Accessories

For optional accessories, see page 25.



Scan code for more information on Swivelpole™ ST4 M1.

The Swivelpole[™] ST4 M1 replaces the Swivelpole[™] ST6 M1 and F1 M1 swivelpole.com/maxis

ORDERING INFORMATION

Swivelpole™ ST4 M1

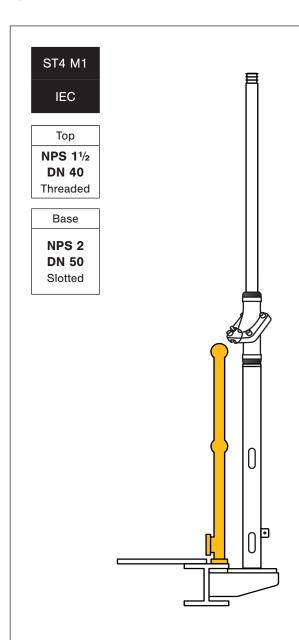
Installed height	Weight (lb)	Pole top/base finish	Product code
8'	48.4	HG	ST4-M1-2400-T-NCT-HG
10'	52.8	HG	ST4-M1-3000-T-NCT-HG
8'	50.2	SS	ST4-M1-2400-T-NCT-SS
10'	54.8	SS	ST4-M1-3000-T-NCT-SS

HG - Hot-dip Galvanized SS - Stainless Steel All dimensions are nominal, in imperial sizes

Swivelpole™ ST4 M1 Structure Mounted

Greenfields

8ft - 10ft



Designed for installation in accordance with IEC standards

Applications

Ideal for lighting on walkways, platforms, stairways, cooling tower.

Accessories

For optional accessories, see page 25.



Scan code for more information on SwivelpoleTM ST4 M1.

The Swivelpole[™] ST4 M1 replaces the Swivelpole[™] ST6 M1 and F1 M1 swivelpole.com/maxis

ORDERING INFORMATION

Swivelpole™ ST4 M1

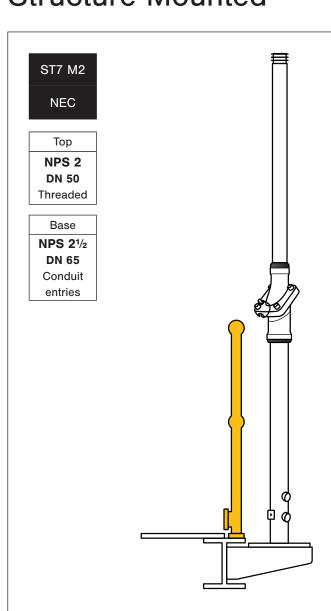
Installed height	Weight (lb)	Pole top/base finish	Product code
8'	48.4	HG	ST4-M1-2400-T-HG
10'	52.8	HG	ST4-M1-3000-T-HG
8'	50.2	SS	ST4-M1-2400-T-SS
10'	54.8	SS	ST4-M1-3000-T-SS

 $\label{eq:hg-hg} \mbox{HG - Hot-dip Galvanized } \mbox{SS - Stainless Steel } \mbox{All dimensions are nominal, in imperial sizes}$

Swivelpole™ ST7 M2 Structure Mounted

Greenfields

8ft - 10ft



Designed for installation in accordance with NEC standards

Applications

Ideal for lighting on walkways, platforms, stairways, cooling towers.

Accessories

For optional accessories, see page 25.



Scan code for more information on Swivelpole™ ST7 M2.

ORDERING INFORMATION

Swivelpole™ ST7 M2

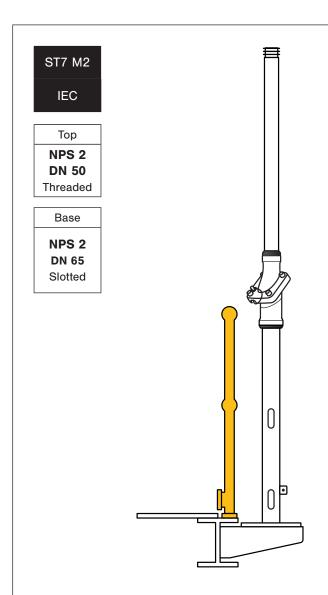
-			
Installed height	Weight (lb)	Pole top/base finish	Product code
8'	34.8	AL	ST7-M2-2400-T-NCT-AL
10'	37.6	AL	ST7-M2-3000-T-NCT-AL
8'	69.5	HG	ST7-M2-2400-T-NCT-HG
10'	76.1	HG	ST7-M2-3000-T-NCT-HG
8'	73.0	SS	ST7-M2-2400-T-NCT-SS
10'	80.3	SS	ST7-M2-3000-T-NCT-SS

HG - Hot-dip Galvanized AL - Aluminum SS - Stainless Steel All dimensions are nominal, in imperial sizes

Greenfields

Swivelpole™ ST7 M2 Structure Mounted

8ft - 10ft



Designed for installation in accordance with IEC standards

Applications

Ideal for lighting on walkways, platforms, stairways, cooling towers.

Accessories

For optional accessories, see page 25.



Scan code for more information on Swivelpole™ ST7 M2.

ORDERING INFORMATION

Swivelpole™ ST7 M2

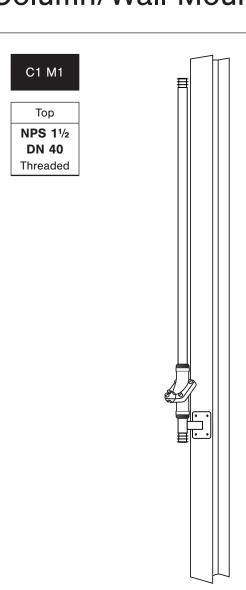
Installed height	Weight (lb)	Pole top/base finish	Product code
8'	34.8	AL	ST7-M2-2400-T-AL
10'	37.6	AL	ST7-M2-3000-T-AL
8'	69.5	HG	ST7-M2-2400-T-HG
10'	76.1	HG	ST7-M2-3000-T-HG
8'	72.2	SS	ST7-M2-2400-T-SS
10'	79.4	SS	ST7-M2-3000-T-SS

 $\hbox{HG-Hot-dip Galvanized} \ \ \hbox{AL-Aluminum} \ \ \hbox{SS-Stainless Steel} \ \ \hbox{All dimensions are nominal, in imperial sizes}$

Swivelpole™ C1 M1 Column/Wall Mounted

Greenfields

8ft - 10ft



Designed for installation in accordance with NEC standards

Applications

Ideal for internal structure lighting, area lighting and sub-station walls

Accessories

For optional accessories, see page 25.



Scan code for more information on Swivelpole™ C1 M1.

ORDERING INFORMATION

Swivelpole™ C1 M1

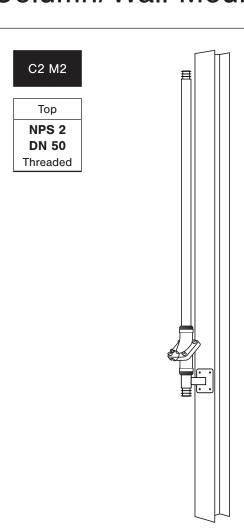
Installed height	Weight (lb)	Pole top/base finish	Product code
8'	27.9	HG	C1-M1-2400-T-HG
10'	32.3	HG	C1-M1-3000-T-HG
8'	22.0	AL	C1-M1-2400-T-HG-AL
10'	24.2	AL	C1-M1-3000-T-HG-AL
8'	29.9	SS	C1-M1-2400-T-SS
10'	34.5	SS	C1-M1-3000-T-SS

HG - Hot-dip Galvanized AL - Aluminum SS - Stainless Steel All dimensions are nominal, in imperial sizes

Swivelpole™ C2 M2 Column/Wall Mounted

Greenfields

8ft - 13ft



Designed for installation in accordance with NEC standards

Applications

Ideal for internal structure lighting, area lighting and sub-station walls

Important information

2 person operation is required for poles over 10ft.

Accessories

For optional accessories, see page 25.



Scan code for more information on Swivelpole™ C2 M2.

ORDERING INFORMATION

Swivelpole™ C2 M2

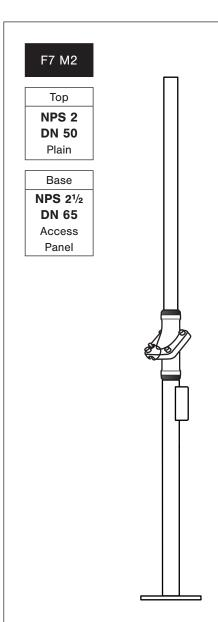
Installed height	Weight (lb)	Pole top/base finish	Product code
8'	29.7	HG	C2-M2-2400-T-HG
10'	32.6	HG	C2-M2-3000-T-HG
13'	37.2	HG	C2-M2-4000-T-HG
8'	17.4	AL	C2-M2-2400-T-HG-AL
10'	20.6	AL	C2-M2-3000-T-HG-AL
13'	26.0	AL	C2-M2-4000-T-HG-AL
8'	40.5	SS	C2-M2-2400-T-SS
10'	47.7	SS	C2-M2-3000-T-SS
13'	60.1	SS	C2-M2-4000-T-SS

HG - Hot-dip Galvanized AL - Aluminum SS-Stainless Steel All dimensions are nominal, in imperial sizes

Swivelpole™ F7 M2 Ground Mounted

Greenfields

10ft - 20ft



Versatile lowering pole solution for light-weight fixtures and equipment

Applications

Ideal for accommodation camps and villages, parks, pathways, car parks, tennis courts, railway platforms, amenity and avenue lighting.

Important information

2 person operation is required for poles over 10ft.

Accessories

For optional accessories, see page 25.



Scan code for more information on SwivelpoleTM F7 M2.

ORDERING INFORMATION

Swivelpole™ F7 M2

Installed height	Weight (lb)	Pole top/base finish	Product code
10'	53.7	HG	F7-M2-3000-P-HG
13'	62.7	HG	F7-M2-4000-P-HG

Swivelpole[™] HVPT Series

8ft - 10ft

Withstand extreme vibration with a High Vibration Pole Top



Top NPS 11/2 **DN 40** Threaded

Base NPS 11/2 **DN 40** Threaded

S2 M1 **HVPT**

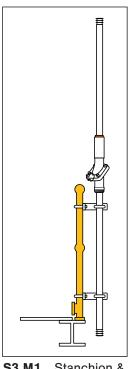
Top NPS 11/2 **DN 40** Threaded

> Base NPS 2 **DN 50** Slotted

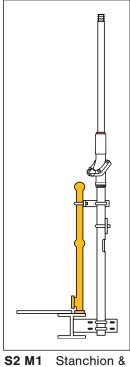
ST4 M1 **HVPT**

Top NPS 11/2 **DN 40** Threaded

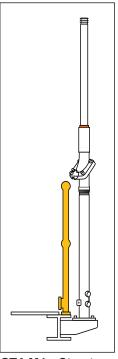
Base NPS 2 **DN 50** Conduit **Entries**



S3 M1 Stanchion & Structure



Structure



ST4 M1 Structure *IEC Model available

Accessories

For optional accessories, see page 25.



Scan code for more information on Swivelpole™ HVPT Series.

ORDERING INFORMATION

Swivelpole™ HVPT Series

Installed height	Weight (lb)	Pole top/base finish	Product code
8'	31.3	HG	S3-M1-HVPT-2400-T-HG
10'	35.9	HG	S3-M1-HVPT-3000-T-HG
8'	36.1	HG	S2-M1-HVPT-2400-T-HG
10'	40.7	HG	S2-M1-HVPT-3000-T-HG
8'	49.5	HG	ST4-M1-HVPT-2400-T-NCT-HG
10'	54.1	HG	ST4-M1-HVPT-3000-T-NCT-HG

Swivelpole™ H Series

Horizontal Outreach



HST4 M1

Top
NPS 1½
DN 40
Threaded

Top
NPS 1½
DN 40
Threaded

NPS 1½
DN 40
Threaded

NPS 2 DN 40 Conduit Entries

Designed for installation in accordance with NEC standards

Applications

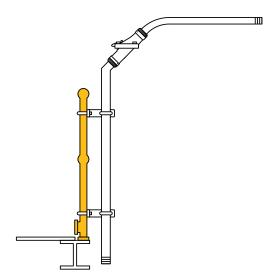
Ideal for lighting outside guardrails and below walkways.

Accessories

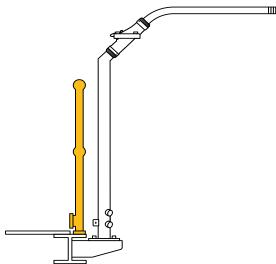
For optional accessories, see page 25.



Scan code for more information on Swivelpole™ H-Series.







HST4 M1 Structure

*IEC Model available

ORDERING INFORMATION

Swivelpole™ H Series

Installed height	Weight (lb)	Pole top/base finish	Product code
5'	33.4	HG	H3-M1-1500-10-T-HG
5'	48.4	HG	HST4-M1-1500-10-T-NCT-HG

Swivelpole™ R1 M1 & R1 M2

Maxis[™] joint

Brownfields

Greenfields

R1 M1

R1 M2

NPS 2

NPS 11/2 DN 40

NPS 11/4 DN 32

NPS 2 DN 50

DN 50/65

Brownfields

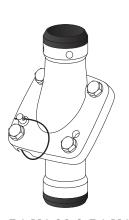
Convert rigid poles to lowering poles by installing a Maxis[™] joint using the pole conversion tool kit, see page 22.

Greenfields

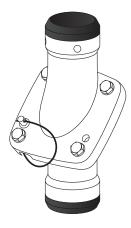
Build a lowering pole by incorporating a Maxis[™] joint into your design/structure using your own pipe.



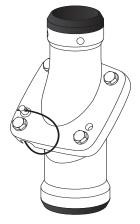
Scan code for more information on Swivelpole™ R1 M1 and R1 M2.







R1-M2-50



R1-M2-5076

ORDERING INFORMATION

Swivelpole™ R1 M1 & R1 M2

Suits pole size (NPS)	Weight (lb)	Finish*	Maximum equipment Weight (lb)** by height		Product code		
			8 ft	10 ft	13 ft	16 ft	
1 1/4	10.1	HG	44	33	-	-	R1-M1-32-HG
11/2	9.7	HG	44	44	-	-	R1-M1-40-HG
2	13.4	HG	44	44	33	22	R1-M2-50-HG
21/2	16.1	HG	44	44	33	22	R1-M2-5076-HG
1 1/4	10.3	SS	44	33	-	-	R1-M1-32-SS
11/2	14.5	SS	44	44	-	-	R1-M1-40-SS
2	19.6	SS	44	44	33	22	R1-M2-50-SS
21/2	19.6	SS	44	44	33	22	R1-M2-5076-SS


HG - Hot-dip Galvanized SS - Stainless Steel All dimensions are nominal, in imperial sizes

Swivelpole™ R2 M1

Maxis[™] joint with pole top

Brownfields

8ft - 10ft



Designed for installation in accordance with NEC standards

Brownfields

Convert rigid poles to lowering poles by installing a Maxis[™] joint and renewing the pole top using the pole conversion tool kit, see page 22.

Accessories

For optional accessories, see page 25.



Scan code for more information on Swivelpole[™] R2 M1.

ORDERING INFORMATION

Swivelpole™ R2 M1

Installed height	Weight (lb)	Pole top finish	Product code
8'	14.8	AL	R2-M1-40-2400-T-AL
10'	17.0	AL	R2-M1-40-3000-T-AL
8'	20.7	HG	R2-M1-40-2400-T-HG
10'	25.1	HG	R2-M1-40-3000-T-HG
8'	21.8	SS	R2-M1-40-2400-T-SS
10'	26.2	SS	R2-M1-40-3000-T-SS


HG - Hot-dip Galvanized AL - Aluminum SS - Stainless Steel All dimensions are nominal, in imperial sizes

Swivelpole™ R2 M1 HVPT

Brownfields

Maxis[™] joint with high vibration pole top

8ft - 10ft



Designed for installation in accordance with NEC standards

Brownfields

Convert rigid poles to lowering poles by installing a MaxisTM joint and renewing the pole top using the pole conversion tool kit, see page 22.

Accessories

For optional accessories, see page 25.



Scan code for more information on Swivelpole™ R2 M1 HVPT.

ORDERING INFORMATION

Swivelpole™ R2 M1 HVPT

Installed height	Weight (lb)	Pole top finish	Product code
8'	21.6	HG	R2-M1-HVPT-40-2400-T-001-HG
10'	26.2	HG	R2-M1-HVPT-40-3000-T-001-HG


Swivelpole™ R2 M2

Maxis[™] joint with pole top

Brownfields

8ft - 10ft





Designed for installation in accordance with NEC standards

Brownfields

Convert rigid poles to lowering poles by installing a MaxisTM joint and renewing the pole top using the pole conversion tool kit, see page 22.

Accessories

For optional accessories, see page 25.



Scan code for more information on Swivelpole™ R2 M2.

ORDERING INFORMATION

Swivelpole™ R2 M2

Installed height	Weight (lb)	Pole top finish	Product code
8'	21.8	AL	R2-M2-50-2400-T-AL
10'	25.8	AL	R2-M2-50-3000-T-AL
8'	28.0	HG	R2-M2-50-2400-T-HG
10'	35.0	HG	R2-M2-50-3000-T-HG
8'	29.3	SS	R2-M2-50-2400-T-SS
10'	35.9	SS	R2-M2-50-3000-T-SS

HG - Hot-dip Galvanized AL - Aluminum SS- Stainless Steel All dimensions are nominal, in imperial sizes

Brownfields

Swivelpole™ PCTK

Pole Conversion Tool Kit

Convert rigid poles to lowering poles by installing a Maxis[™] joint using the Pole Conversion Tool Kit.

Simple conversion process without impact to existing wiring or design intent. All work takes place at platform level, eliminating the risks of working at heights. There is no need for hot work permits.





ORDERING INFORMATION

Swivelpole™ PCTK



All dimensions are nominal.



Swivelpole™ Accessories

Mounting Brackets

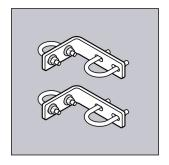
Kit Includes brackets and fasteners.

Suits Stanchion Mounted Models

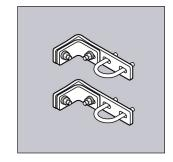
S3 M1

S3 M1 HVPT

H3 M1



MBK2-2-40 U-Bolt to stanchion



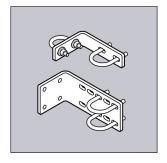
MBK6-6-40
Clamp to stanchion

Suits Stanchion & Structure Mounted Models

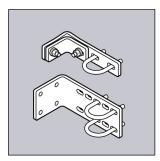
S3 M1

S3 M1 HVPT

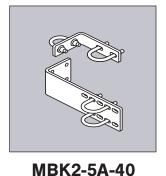
H3 M1



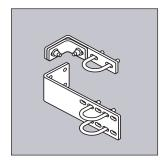
MBK2-5-40 U-Bolt to stanchion & Bolt to structure



MBK6-5-40
Clamp to stanchion & Bolt to structure



U-Bolt to stanchion & Bolt to offset structure



MBK6-5A-40 Clamp to stanchion & Bolt to *offset* structure

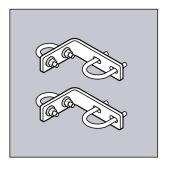


Mounting Brackets

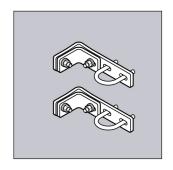
Kit Includes brackets and fasteners.

Suits Stanchion Mounted Models

S2 M1



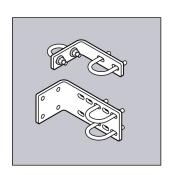
MBK2-2-50 U-Bolt to stanchion



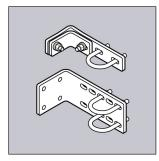
MBK6-6-50 Clamp to stanchion

Suits Stanchion & Structure Mounted Models

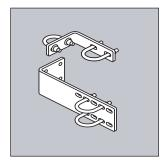
S2 M1



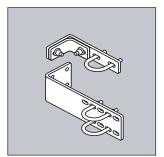
MBK2-5-40 U-Bolt to stanchion & Bolt to structure



MBK6-5-50
Clamp to stanchion &
Bolt to structure



MBK2-5A-50 U-Bolt to stanchion & Bolt to offset structure



MBK6-5A-50 Clamp to stanchion & Bolt to offset structure



Mounting Brackets

Kit Includes brackets and fasteners.

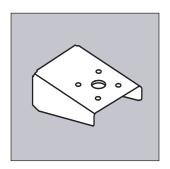
Suits Structure Mounted Models

ST4 M1

ST4 M1 HVPT

HST4 M1

ST7 M2

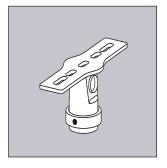


MBK9-002
Bolt to structure



Luminaire Mounts


Suits NPS1 1/2 & 2 pole tops.




LMK5101 Bolt-On



LMK6101 Bolt-On



LMK8401 Accessories



LMK8011 Accessories



Junction Box Plates

Designed for installations in accordance with IEC standards.

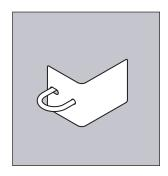
Suits Models

S2 M1

ST4 M1


ST4 M1 HVPT

HST4 M1



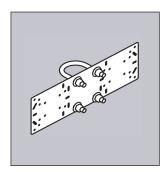
JBPK1100-UNI-50

Blank, offset mounted



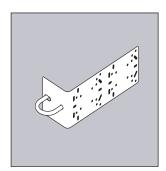
JBPK1208-50

Offset mounted



JBPK1201-50

Double, centre mounted

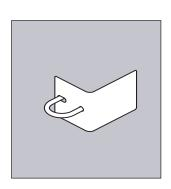


JBPK1301-50

Double, offset mounted

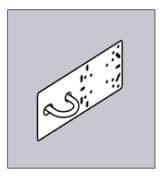
Suits Models

ST7 M2




JBPK1100-UNI-65

Blank, offset mounted



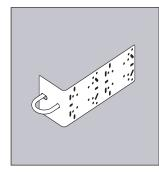
JBPK1208-65

Offset mounted



JBPK1201-65

Double, centre mounted



JBPK1301-65

Double, offset mounted





Technical Specifications – Maxis[™] Joint and Assemblies

MAXIS™ JOINT MATERIAL & FINISH

Material: Steel - Grade AISI 1045 Material: Stainless Steel - Grade AISI

Investment Cast
Sinish: Hot-dip galvanised (HG)
Sinish: Electrolytic polishing

Compatible with aluminium products.

MANUFACTURING STANDARDS - MAXIS™ ASSEMBLIES			
Steel Structures	AS 4100		
Structural Design Actions	AS/NZS 1170		
Steel Pipe	AS/NZS 1163 & ASTM A500		
Stainless Steel Pipe	ASTM A312 & ASME B36.19		
Hot-dip galvanising	ASTM A123 (USA) CSA G164 (Canada) AS/NZS 4680 (Australia)		
Aluminium Pipe 6061 T6 or 6082 T6	AS/NZS 1866 (Australia) ASTM B429 (USA & Canada)		

CERTIFICATION & CLASSIFICATION

Maxis[™] M1 and M2 models are listed by CSA as Certified under Master Contract number 257018,

Certificate of Compliance 2568504, to the following standards:

- CSA Class 3426 02 CSA C22.2 No.250.00-18 (Canada)
- CSA Class 3426 82 UL 1598; 4th Edition (US):



Acceptable for installation in Class 1, Division 2, Group A, B, C, and D Hazardous Locations, CSA Document 70216456. Complies with the following standards, to the extent applicable:

- CSA C22.2 No. 213-17/UL12.12.01_9th Edition Requirements for Class I, Division 2 equipment
- C22.1 2018

Canadian Electrical Code Part 1; Safety Standard for Electrical Installation

Acceptable for installation in Class II Division 2, Groups E, F and G Hazardous Locations, CSA Document 70216455. Class II Division 2 product available upon request.

Maxis[™] M1 and M2 models have been evaluated as structurally adequate by a 3rd party Structural Engineer (Structural Certificate T-18-462, T-19-066 (Stainless Steel)) in accordance with the following relevant publications:

- National Building Code of Canada Canadian wind-load data
- CSA Standard S6 Canadian Highway Bridge Design Code
- CSA standard S16 (steel poles)
- AASHTO (American Association of State Highway and Transportation Officials), standard
- LTS (Standard Specifications for Structural Supports for Highway Signs, Luminaires and Traffic Signals)

The models are suitable for specification in the USA and Canada when loadings have been calculated in accordance with the above standards and design actions as listed in the Structural Certificate referenced above.

BENDING MOMENT CAPACITY

The following summarises the capacity of pole tops tested with the Maxis™ joint assembly and the load exceeded in testing. The tabulated capacities represent the loading in which testing was terminated and the joint remained functional.

Maxis™	Max Top Pole Size (GR350 Carbon Steel /	Joint capacity exceeded in testing (kNm)			
Model	GR205 Stainless Steel)	Carbon steel	Stainless steel		
M1	DN32 (42.4x4.9)	3.11	1.64		
M1	DN40 (48.3x3.67)	3.11	1.64		
M2	DN50 (60 3x5 54)	5.23	2.76		

Note: Maxis™ M1 and M2 components form part of lowering light poles which are supplied independent of light fixture. As the final structural loading is dependent on the light fixture fitted and installation location, it is the design responsibility of the specifying engineer to ensure the structural adequacy of the model contained in the final installed light pole assembly, based on the limits of its structural elements provided above.

DISCLAIMER

The adequacy of the guardrail and supporting structure must be verified by a site approved engineer. Swivelpole Group Pty Ltd and or Exemplar Products Pty Ltd, subsidiaries and related entities ("Swivelpole") will accept no responsibility for failure due to inadequacy of the supporting structure or guardrail to which the Maxis™ is mounted.

DESIGN COMPLIANCE

The Swivelpole™ product range has been developed to meet the design criteria of a range of site conditions, including hurricane winds and hazardous environments.

For additional information on our products and product configurations to suit your design compliance needs, please contact us at sales@swivelpole.com.

Site engineers are responsible for determining the relevant design criteria, including design wind speed and to select the appropriate products from the SwivelpoleTM product range to meet this criteria.

WARRANTIES*

5 year limited warranty

 All equipment and goods are warranted by the seller to be free from defects in material and workmanship for five (5) years from the date of shipment.

Normal wear of equipment or goods, equipment or goods which are misused, abused, or damaged, or not used in accordance with the seller's instructions are excluded in this warranty.

No warranty shall apply or responsibility be taken for any modifications, alterations or additions to the standard product design. This includes exceeding recommended maximum weights for any fittings or exceeding the installed height.

No warranty shall apply where the product is exposed to caustic chemicals or harsh chemical, marine and salt environments.

Optional material finish of powder coating is completed by third parties and whilst all care is taken by Swivelpole™, warranty is limited to the (12) months Supplier's standard warranty. This warranty does not apply to equipment or goods which are misused, abused or damaged or not used in accordance with seller's instructions. Normal wear of equipment or goods are excluded in this warranty. All care should be taken for the longevity of the powder coat finish

The adequacy of the High Vibration Pole Top (HVPT) is not guaranteed/warranted for specific site suitability due to the vibration frequency variances in site and structure conditions. We can guarantee that the HVPT will improve performance and extend design life when compared to an ordinary pole exposed to the same vibrations. Swivelpole Group Pty Ltd and or Exemplar Products Pty Ltd, subsidiaries and related entities ("Swivelpole") will accept no responsibility or liability, direct or consequential, for failure of this product.

2. Equipment or goods not manufactured by the seller but supplied through the seller shall carry the warranty of the original manufacturer.

The seller's sole liability under this warranty shall be limited to either replacing or repairing without charge, at its factory or elsewhere at its discretion, any equipment or goods not meeting this warranty, or at seller's option, refunding the purchase price. The seller shall in no event be liable for any other direct or any special indirect or consequential damages of any kind under this contract or otherwise.

* Subject to change without notice.

COPYRIGHT & PATENT

This document is the property of and protected by copyright owned by Swivelpole Group Pty Ltd and or Exemplar Products Pty Ltd. The designs and other information embodied in this document comprise confidential information of Swivelpole Group Pty Ltd and or Exemplar Products Pty Ltd and form part of products covered by international patents and registered designs including US patent No 6957832 and US patent No 9945143. Unauthorised use, reproduction and disclosure are strictly prohibited.

SWIVELPOLE™ LOWERING POLE SOLUTIONS

Swivelpole™

TRUSTED GLOBALLY BY
ASX & FORTUNE 500
COMPANIES

Swivelpole™ is recognized globally for providing customers with simple, fast and affordable access to light fixtures and equipment.

Our innovative access solutions eliminate the risk of working at heights, through the controlled lowering of light fixtures and equipment to a safe and comfortable working position.

After almost two decades of continuous development and improvement, Swivelpole™ has developed a comprehensive product range to suit a range of industrial applications.

Swivelpole[™] have an extensive global sales history to some of the worlds' largest companies and in the most remote and challenging environments. We continue to be specified as the product of choice for proven performance and ROI.

HOUSTON, USA 1428 North Post Oak Road Houston, TX 77055

LANGLEY, CANADA 208 - 27353 58th Crescent Langley, BC V4W 3W7

For international offices see website.

SALES & SUPPORT

TOLL-FREE

USA: +18559794835 CAN: +18553094023

SALES@SWIVELPOLE.COM

Swivelpole™ © 2023

This document and all its contents is the property of Swivelpole Group Pty Ltd and or Exemplar Products Pty Ltd and is protected by copyright worldwide. Unauthorised use and reproduction is strictly prohibited. All rights reserved.

Every effort has been made to ensure that the information in this document is accurate. Swivelpole Group Pty Ltd and or Exemplar Products Pty Ltd are not responsible for printing or clerical errors.

The Maxis[™] Joint and Swivelpole[™] product range is protected by patents and registered designs worldwide. All rights reserved.



SWIVELPOLE.COM